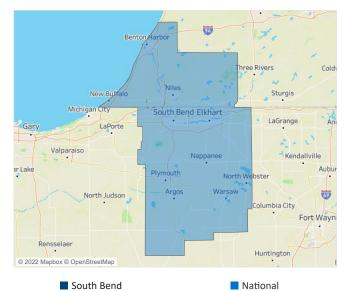
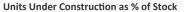
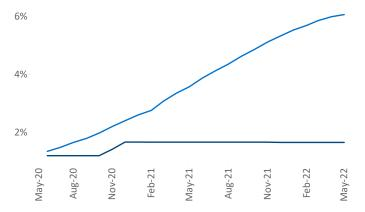


Jeff Adler Vice President Jeff.Adler@yardi.com



Occupancy 94% - 20 May-20 May-21 Feb-22 Feb-22 Feb-22 Feb-25





Contacts Liliana Malai Senior PPC Specialist <u>n Liliana.Malai@yardi.com</u>

South Bend May 2022

South Bend is the 97th largest multifamily market with 32,381 completed units and 3,491 units in development, 530 of which have already broken ground.

New lease asking **rents** are at **\$1,067**, up **14.9%** from the previous year placing South Bend at **33rd** overall in year-over-year rent growth.

Multifamily housing **demand** has been rising with **655** ▲ net units absorbed over the past twelve months. This is down -553 ▼ units from the previous year's gain of **1,208** ▲ absorbed units.

Employment in South Bend has grown by **3.5%** ▲ over the past 12 months, while hourly wages have risen by **11.3%** ▲ YoY to **\$28.97** according to the *Bureau of Labor Statistics*.



