National



Charlotte

High Point Lenoi Lexington Spartanburg onville Chesterfield © 2022 Mapbox © OpenStreetMap or Hartsville

Charlotte January 2022

Jeff Adler Vice President Jeff.Adler@yardi.com

Liliana Malai Senior PPC Specialist Liliana.Malai@yardi.com

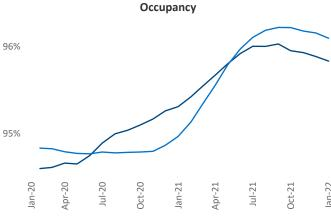
Contacts


Charlotte is the 25th largest multifamily market with 196,097 completed units and 92,453 units in development, 17,403 of which have already broken ground.

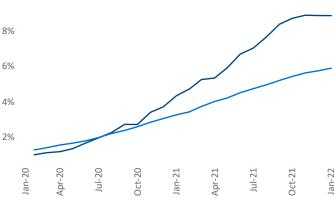
New lease asking rents are at \$1,497, up 19.1% ▲ from the previous year placing Charlotte at 19th overall in year-over-year rent growth.

Multifamily housing demand has been rising with 10,310 ▲ net units absorbed over the past 12 months. This is up 805 ▲ units from the previous year's gain of 9,505 ▲ absorbed units.

Employment in Charlotte has grown by 3.0% ▲ over the past 12 months, while hourly wages have risen by 5.3% \(\textstyle \) YoY to \$33.64 according to the Bureau of Labor Statistics.











Absorbed Completions T12